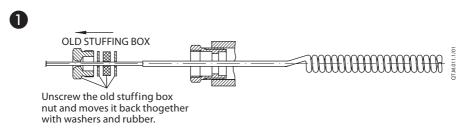


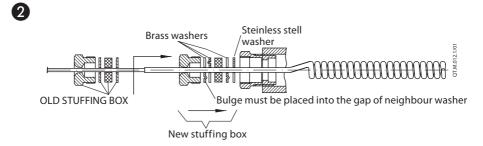
#### Installation Guide

# **AVTQ stuffing box - SET**

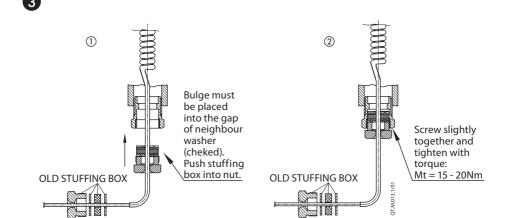
## Removing of old stuffing box and nut.



# Mounting the new stuffing box elements onto sensor.



## Premounting (in vertical position)





# Installation Guide AVTQ stuffing box - SET

Danfoss can accept no responsibility for possible errors in catalogues, brochures and other printed material. Danfoss reserves the right to alter its products without notice. This also applies to products already on order provided that such alterations can be made without subsequential changes being necessity in specifications already agreed.

All trademarks in this material are property of the respective companies. Danfoss and the Danfoss (polytope are trademarks of Danfoss AFS, All rights reserved.